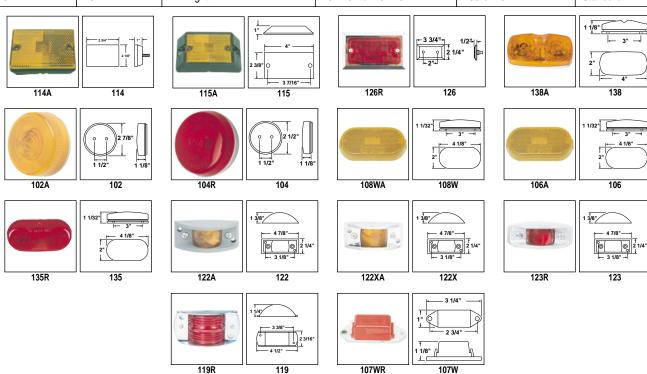
Lightsand Flottina

	CLEARANCE MARKER LIGHTS - PETERSON				
Part # Amber	Part #	Description	Replacement Lens	Replacement Bulb	Lens
114A	114R	Rectangular, stud mount	55-15A or 55-15R	193 or 194	Reflective
115A	115R	Rectangular, surface mount	55-15A or 55-15R	193 or 194	Reflective
126A	126R	Rectangular, chrome housing	126-25A or 126-25R	1895	Standard
138A	138R	Rectangular, two bulb	138-15A or 138-15R	193 or 194	Standard
102A	102R	Round, 2.875"	102-15A or 102-15R	193 or 194	Standard
104A	104R	Round, 2.50"	100-15A or 100-15R	193 or 194	Standard
108WA	108WR	Oblong, one bulb	108-15A or 108-15R	193 or 194	Reflective
106A	106R	Oblong, two bulbs	108-15A or 108-15R	193 or 194	Reflective
135A	135R	Oblong, two bulbs	134-15A or 134-15R	193 or 194	Standard
122A	122R	Armored light	124-15A or 124-15R	193 or 194	Standard
122XA	122XR	Armored light, chrome housing	124-15A or 124-15R	193 or 194	Standard
123A	123R	Armored light, cast aluminum	124-15A or 124-15R	193 or 194	Standard
119A	119R	Armored light, steel housing	119-15A or 119-15R	168	Standard
107WA	107WR	Mini-light	107-15A or 107-15R	193 or 194	Standard

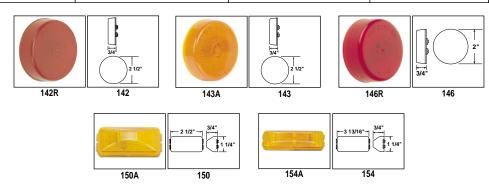


CLEARANCE MARKER LIGHTS - BARGMAN					
Part # Amber	Part # Red	Description	Replacement Lens	Replacement Bulb	Lens
3040002	3040001	Oblong, 4" X 2"	3040012{a} or 3040011{r}	57 or 1895	Standard
3099002	3099001	Rectangular, 4.0625" X 1.385"	3099012{a} or 3099010{r}	57 or 1895	Reflective





SEALED CLEARANCE MARKER LIGHTS - PETERSON					
Part # Amber	Part # Red	Description	Mounting Kit	Base/Grommet, Plug	Lens
142A	142R	Round, 2.5"	142-18K or 143-18K	142-18 / 143-18, 142-49	Standard
143A	143R	Round, 2.5"	142-18K or 143-18K	142-18 / 143-18, 142-49	Reflective
146A	146R	Round, 2"	146-18K	146-18, 142-49	Reflective
150A	150R	Rectangular, 2.5" X 1.25"	150-092 or 150-18K	150-09, 154-49 / 150-18, 142-49	Standard
154A	154R	Rectangular, 3.8125" X 1.25"	154-09K, 154-10K or 154-11K	154-09 / 150-10 / 154-49 / 154-11, 142-49	Standard



	SUBMERSIBLE CLEARANCE MARKER LIGHTS - DRY LAUNCH			
Part #	Style	Replacement Lens	Replacement Bulb	Lens
202AES	Rectangular, amber	n/a	194	Reflective
202RRS	Rectangular, red	n/a	194	Reflective
205MTX-9927	"Wing Tip" dual function red and amber	n/a	194	Standard
327RBX-9962	Identification bar, 3 light, red	n/a	194	Reflective

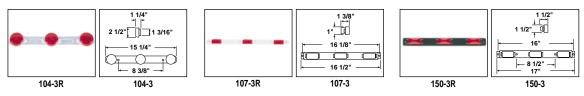






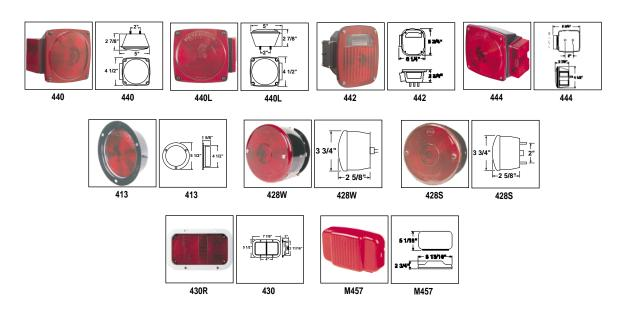
	IDENTIFICATION BARS - PETERSON				
Part #	Style	Replacement Lens/Light	Repl. Bulb	Color	Lens
104-3R	Round lights	100-15R replacement lens	193 or 194	Red	Standard
107-3A	Rectangular lights	107-15A replacement lens	193 or 194	Amber	Standard
107-3R	Rectangular lights	107-15R replacement lens	193 or 194	Red	Standard
150-3A	Rectangular lights, sealed/submersible	150A replacement light	n/a	Amber	Standard
150-3R	Rectangular lights, sealed/submersible	150R replacement light	n/a	Red	Standard

Note: Grommet kits include the grommet, 142-49 plug and grounding screw.



- Light and Hertrical

	STOP, TURN AND TAIL LIGHTS – PETERSON			
Part #	Style	Replacement Lens	Replacement Bulb	Lens
440	Square light, red	440-15 face, 55-15R side	1895 side, 1157 stop/turn	Reflective
440L	Square light, red, w/license light	440-15 face, 55-15R side	1895 side, 1157 stop/turn	Reflective
442	OEM universal replacement light with junction box	445-25	1156 back up, 1157 stop/turn	Reflective
442L	OEM universal replacement light w/ junction box w/ license light	445-25	1156 back up, 1157 stop/turn	Reflective
444	Square light, red, w/combo clearance light	440-15 face, 56-15R side	194 side, 1157 stop/turn	Reflective
444L	Square light, red, w/combo clearance light, w/license light	440-15 face, 56-15R side	194 side, 1157 stop/turn	Reflective
313-2	Round light,pedestal mount, red	410-15R	1157	Standard
413	Round light, flush mount, red	410-15R	1157	Standard
425S	Round light, flush mount, red, stainless steel housing	410-15R	1157	Standard
428S	Round light, red, stud mount	420-15	1157	Standard
428W	Round light, red, stud mount, w/ license illuminator	420-15	1157	Standard
430R	Rectangular light, red, right	430-25	1157	Reflective
430L	Rectangular light, red, left	430-25	1157	Reflective
M457	Rectangular light, red, right	B457-15	1157 stop / turn	Reflective
M457L	Rectangular light, red, left	B457L-15	1157 stop / turn	Reflective



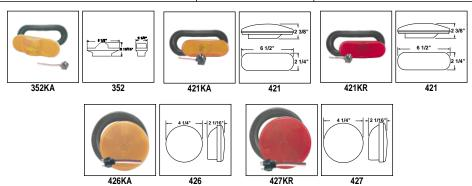
STOP, TURN AND TAIL LIGHTS – BARGMAN				
Part #	Style	Replacement Lens	Replacement Bulb	Lens
3084529	Recessed double with red insert lens	3084010 and 3085750	1156 single and 2057 double	Reflective



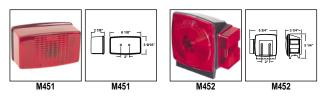
3084529



SEALED STOP, TURN AND TAIL LIGHT KITS – PETERSON				
Part #	Style	Replacement Lights	Replacement Grommet & Plugs	Lens
352KA	Oblong light, amber with grommet and plug	352A	421-18 grommet, 421-91 plug	Reflective
421KA	Oblong light, amber with grommet and plug	421A	421-18 grommet, 431-91 plug	Standard
421KR	Oblong light, red with grommet and plug	421R	421-18 grommet, 431-91 plug	Standard
426KA	Round light, amber with grommet and plug	426A	426-18 grommet, 431-91 plug	Standard
426KR	Round light, red with grommet and plug	426R	426-18 grommet, 431-91 plug	Standard
427KR	Round light, red with grommet and plug	427R	426-18 grommet, 431-91 plug	Reflective




	SUBMERSIBLE STOP, TURN AND TAIL LIGHTS - PETERSON			
Part #	Style	Replacement Lens	Replacement Bulb	Lens
M451	"Belljar" light, red, rectangular with license light, right	n/a	194 side, 1157 stop / turn	Reflective
M451L	"Belljar" light, red, rectangular with license light, left	n/a	194 side, 1157 stop / turn	Reflective
M452	"Belljar" light, red with combo clearance light	440-15 face, 56-15R side	194 side, 1157 stop / turn	Reflective
M452L	"Belljar" light, red with combo clearance & license light	440-15 face, 56-15R side	194 side, 1157 stop / turn	Reflective



	SUBMERSIBLE STOP, TURN AND TAIL LIGHTS - DRY LAUNCH				
Part #	Style	Replacement Lens	Replacement Bulb	Lens	
701WBL-99X1	Round light, red with white base, left	n/a	1157	Reflective	
701WBR-99X1	Round light, red with white base, right	n/a	1157	Reflective	
702BBL-99X1	Rectangular light, red with black base, left	n/a	1157	Reflective	
702BBR-99X1	Rectangular light, red with black base, right	n/a	1157	Reflective	
SP7RBW-9LX1	Rectangular light, red with white base, left	n/a	1157	Reflective	
SP7RBW-9RX1	Rectangular light, red with white base, right	n/a	1157	Reflective	
SP8RBW-9LX1	Rectangular light, red 8 function with white base, left	n/a	1157	Reflective	
SP8RBW-9RX1	Rectangular light, red 8 function with white base, right	n/a	1157	Reflective	














SP7RBW-9LX1 SP7RBW-9LX1



	SUBMERSIBLE STOP, TURN AND TAIL LIGHTS - WESBAR				
Part #	Style	Replacement Lens	Replacement Bulb	Lens	
3504	Rectangular light with license light	3336	3348 Capsule	Reflective	
3554	Rectangular light	3336	3348 Capsule	Reflective	




	TRAILER LIGHT KITS - PETERSON		
Part #	Application		
M540	Trailer light kit for trailers under 80" with 20' harness		
M545	Trailer light kit for trailers under 80" with 25' harness		
M544	Trailer light kit for trailers over 80" with 20' harness, submersible		
V540	Same as M540 but in "Viz-Pack"		
V544	Same as M544 but in "Viz-Pack"		

Note: M540 and M545 kits include: (2) stop/tail lights, (2) side marker lights, (1) wire harness, (1) 48" trunk connector, (1) license bracket, and all mounting hardware and installation instructions. M544 kit includes: (2) submersible stop/tail lights, (1) harness, (1) 48" trunk connector, (1) license bracket, and all mounting hardware and installation instructions

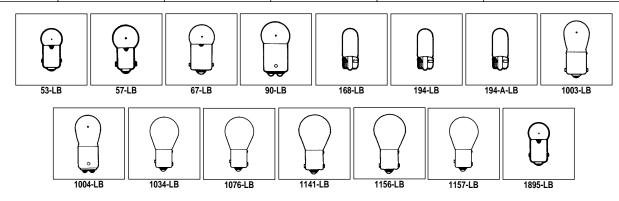




	BACKUP LIGHTS - PETERSON					
Part #	Style	Replacement Lens/Light	Repl. Bulb	Color		
411C	Backup light, 4.50" hole centers, black steel housing	414-15C	1156	Clear		
411SC	Backup light, 4.50" hole centers, stainless steel housing	414-15C	1156	Clear		
392C	Backup light, 1.875" hole centers, chrome-plated housing	392-25C	1156	Clear		
415K	Backup light, sealed, with grommet and plug, round	M415	n/a	Clear		
416K	Backup light, sealed, with grommet and plug, oblong	M416	n/a	Clear		
M393-C	Backup light, 3.5 X 1.5 hole centers, rectangular	306-25C	1141	Clear		

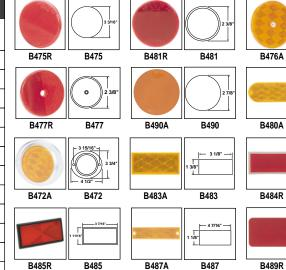


REPLACEMENT LIGHT BULBS					
Part #	Design Volts	Amps	Candle Power	Life Hours	Application
53-LB	14.4	.12 amps	1.0	1,000	Auto, instrument
57-LB	14.0	.24 amps	2.0	500	Auto, instrument
67-LB	13.5	.59 amps	4.0	5,000	Auto, license
90-LB	13.0	.58 amps	6.0	750	Auto/marine, interior
168-LB	14.0	.35 amps	3.0	1,500	Auto, instrument
194-LB	14.0	.27 amps	2.0	2,500	Auto, instrument, heavy duty
194-A-LB	14.0	.27 amps	_	2,500	Auto, amber side marker
1003-LB	12.8	.94 amps	15.0	100	Auto/RV, interior, single contact
1004-LB	12.8	.94 amps	15.0	100	Auto/RV, interior, double contact
1034-LB	12.8	1.80 amps	32.0	200	Auto, park/tail/signal
1076-LB	12.8	1.80 amps	32.0	200	Auto/RV/marine, signal
1141-LB	12.8	1.44 amps	21.0	1,000	Auto/RV, backup
1156-LB	12.8	2.10 amps	32.0	1,200	Auto, backup
1157-LB	12.8	2.10 amps	32.0	1,200	Auto, park/tail/signal
1895-LB	14.0	.27 amps	2.0	2,000	Auto, instrument

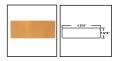


REFLECTORS			
Part # Amber	Part #	Description	
B475A	B475R	Round, quick mount, 3" diameter	
B481A	B481R	Round, quick mount, 2.385" diameter	
B476A	B476R	Round, center mount, 2.1875" diameter	
B477A	B477R	Round, center mount, 2.385" diameter	
B490A	B490R	Round, wide angle, 2.875"	
B480A	B480R	Oblong, quick mount	
B472A	B472R	Oval, aluminum housing	
B483A	B483R	Rectangular, quick mount, 3.125" x 1.375"	
B484A	B484R	Rectangular, chrome bezel, 3.125" x 1.375"	
B485A	B485R	Rectangular, quick mount, 3.4375" x 1.6875"	
B487A	B487R	Rectangular, quick mount, 4.4375" x 1.125"	
B489A	B489R	Rectangular, wide angle, 2.750" x 1.750"	
B491A	B491R	Rectangular, wide angle, 4.3125" x 1.6875"	

 $\it Note:$ See page I-18 thru I-20 for lighting requirements.



B491A



B476

B480


B484

B489

B491

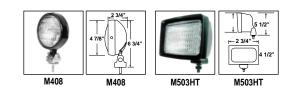
	INTERIOR DOME LIGHTS		
Part #	Description		
3078517	Porch/utility light, clear lens, white base		
M385S	Porch/utility light, clear lens, white base		
390S	Interior dome light, translucent white lens		
391	Interior dome light, clear lens		
M389S	Interior dome light, clear lens, aluminum base		
M434	Interior/utility light, clear lens, chrome plated		

LICENSE PLATE LIGHTS			
Part #	Hole Centers	Style	
436	3.50"	Vibar®, surface mount, no bracket	
436B	3.50"	Vibar®, surface mount, with bracket	
436SX	1.750"	Vibar®, stud mount, no bracket, chrome plated	
439	2.750"	Sealed, surface mount, no bracket	
438	n/a	Snap-in license/utility light	
M435	2"	Chrome, surface mount, no bracket	





TRACTOR UTILITY LIGHTS				
Part #	Description	Size	Shape	
M408	Trapezoidal pattern	4.875"	Round	
M503HT	Trapezoidal pattern	3" x 5"	Rectangular	



439

Note: See page I-18 thru I-20 for lighting requirements.

Our reflective tape is rated at 1,000 candle powers and features an industrial-strength adhesive to mount on flat or curved surfaces.

REFLECTIVE TAPE			
Part #	Description	Size	
980-326E-ES	Reflective tape, 6" red, 6" white	150' roll	
980-32ES	Reflective tape, 11" red, 7" white	150' roll	
981-32ES-18	Reflective tape, 11" red, 7" white	18" strip	
980-10ES	Reflective tape, all white	150' roll	
06398	Truck/trailer marking kit	75' total	

Our conspicuity reflectors meet or exceed DOT-C and SAE J5941 for reflectivity marking on trucks and trailers. Hermetically sealed to keep moisture and dirt out, they won't wrinkle, rip or bubble during application. Easy to peel, industrial strength adhesive tape allows for a quick installation. They are ideal for increasing the visibility and safety factor of all utility, cargo, livestock, semi, RV, and horse trailers.

CONSPICUITY REFLECTORS			
Part #	Description		
7072020	1.1" x 12", clear		
7072030	1.1" x 12", red		

981-32ES-18

M435

M435

Note: See page I-18 thru I-20 for lighting requirements.























421-09



5154

428-BKT









A TO-ATC plug-in fuses are used in most late-model domestic and import cars. SFE fuses are standard tube-type fuses which are found in most automotive electrical systems. They are sold in packs of five.

FUSES AND FUSE HOLDERS		
Part #	Description	
SFE-14	14 amp fuse, glass type	
SFE-30	30 amp fuse, round type	
FH-20	Fuse holder, for glass type, with 20 amp fuse	
ATC-20	20 amp fuse, blade type	
ATC-25	25 amp fuse, blade type	
ATC-30	30 amp fuse, blade type	
FH-ATC	Fuse holder, for blade type, no fuse included	

We offer you a wide variety of accessories for your lighting and electrical needs. Should you have a need for products not listed, please contact your local branch.

LIGHT MOUNTING BRACKETS			
Part #	Material	Application	
510-9	Black enamel steel	All stop and tail lights	
426-09	Black enamel steel	352 and 421 series lights	
421-09	Black enamel steel	426-18 grommet and 411, 413, 425 and 426 series lights	
5154	Plain steel	352 and 421 series lights	
428-BKT	Plain steel	Most 2 stud lights	
428L-BKT	Plain steel	Most 2 stud lights, 3" long L-bend	

T hese license brackets are universally designed to work with most tail lights.

LICENSE MOUNTING BRACKETS			
Part #	Description		
440-09	Plastic		
428-09	Zinc plated steel		
55XBMX-99X2	Plastic, 2" hole center		

Trailer lights are easily damaged, so protect your tail lights with these light protectors.

LIGHT PROTECTOR			
Part #	Description	Application	
428LP	Round	Fits 428S and 428W lights	
440LP	Square	Fits 440 lights	

T ail light converters prevent electrical damage by connecting three wire systems to two-wire lighting systems. Some cars with amber turn signals or separate stop lights cannot be directly wired to a standard trailer without one.



TAIL LIGHT CONVERTERS				
Part #	Description			
TAP101	3-wire to 2-wire, with 4-way flat connector			
PL100HD	3-wire to 2-wire			

	LIGHTING ACCESSORIES - PETERSON				
Part #	Item	Description			
413-07	Pigtail	Indexing type for all S-8 double contact bulbs			
411-07	Pigtail	Non-indexing type for all G-6, S-8 and S-11 single contact bulbs			
154-49	Pigtail	Lead wire for 150 and 154 series bracket			
142-49	Plug	For clearance marker and license lights			
421-491	Plug	For 421 series lights			
150-49	Plug	For 150-3 series lights			
431-491	Plug	For 426 series lights			
410-21	Retain ring	For 4.50" diameter lenses			
106-09	Guard	Chrome guard for oblong clearance lights			
142-09	Guard	Surface mount adapter for 2" sealed lights			
146-09	Guard	Surface mount adapter for 2.5" sealed lights			
154-11	Bracket	Surface mount bracket for 154 series lights			
150-10	Bracket	Surface mount bracket for 150 series lights			
150-09	Bracket	Surface mount bracket for 154 series lights			
150-092	Kit	Surface mount kit for 150 series lights			
154-09K	Kit	Surface mount kit for 154 series lights			
154-10K	Kit	Surface mount kit for 154 series lights			
154-11K	Kit	Surface mount kit for 154 series lights			
142-18	Grommet	For 142 series lights			
143-18	Grommet	For 143 series lights			
146-18	Grommet	For 146 series lights			
150-18	Grommet	For 150 series lights			
421-18	Grommet	For 421 series lights			
426-18	Grommet	For 426 series lights			
142-18K	Grommet kit	Recessed mount for 2.5" sealed lights, requires a 3" mounting hole			
143-18K	Grommet kit	Flush mount for 2.5" sealed lights, requires a 2.78125" mounting hole			
146-18K	Grommet kit	Flush mount for 2" sealed lights, requires a 2.3125" mounting hole			
150-18K	Grommet kit	Flush mount for 150 series sealed lights, requires a 2.875 X 1.5625" mounting hole			



R ecommended for brake controllers, battery chargers, RV, and other applications that require over current protections.

CIRCUIT BREAKERS			
Part #	Description		
5440	20 amp circuit breaker		
5441	30 amp circuit breaker		

 $T_{\mbox{\scriptsize his}}$ double pole/double throw two position toggle switch is UL listed at 15 amps/120 volts, 10 amps/240 volts.

TOGGLE SWITCH			
Part #	Description		
576	Toggle switch, .4688" diameter hole		





 ${\bf B}$ utt connectors are used to connect two wires. The plastic insulation eliminates the need for tape. They are color coded-red for 22-16 gauge, blue for 16-14 gauge, yellow for 12-10 gauge. 100 per bag.

BUTT CONNECTORS				
Part #	Gauge	Color		
44-2100	22-18	Red		
44-2200	16-14	Blue		
44-2300	12-10	Yellow		

Ring terminals are used for fastening wires. The vinyl insulated sleeves are color coded yellow for 12-10 gauge and blue for 16-14 gauge. Packaged 100 per package.

RING TERMINALS					
Part #	Gauge	Color	Stud Size		
44-5210	16-14	Blue	10		
44-5220	16-14	Blue	.250"		
44-5230	16-14	Blue	.385"		
44-5310	12-10	Yellow	10		
44-5338	12-10	Yellow	.385"		
44-5356	12-10	Yellow	.3125"		

These spade terminals with vinyl-insulated sleeves are color coded-red for 22-16 gauge, blue for 16-14 gauge. 100 per package.

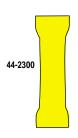
	SPADE TERMINALS					
Part #	Gauge	Color	Stud Size			
44-6110	22-16	Red	10			
44-6210	16-14	Blue	10			

Male and female spade connectors enable fast connection and disconnection. Simply crimp onto the wires and plug them into each other. They are color coded for easy installation-blue for 16-14 gauge, yellow for 12-10 gauge. 100 per package

.250 QUICK CONNECTS					
Part #	Gauge	Туре	Color		
44-9200	16-14	Female	Blue		
44-9210	16-14	Male	Blue		
44-9350	16-14	Piggyback connector	Blue		
44-9520	16-14	T-tap	Blue		
44-9300	12-10	Female	Yellow		
44-9310	12-10	Male	Yellow		

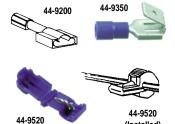
Electrical wiring connectors make your job easier. The 804 quick splice uses a sealant to protect electrical connections for RV trailers, boats and fleet vehicles from corrosive environments like salt spray, exhaust fumes and road chemicals. Sold per each or 500 per package.

	QUICK SPLICES		
Part #	Description	Color	Max. Gauge OD
560	Connects (tap) wire end to through (run) wire, w stop	Light blue	18 – 14
564	Connects two through (run) wires, w/o stop	White	18 – 14
804	Connects (tap) wire end to a through (run) wire, w/gel	Blue	18 – 14









(Installed)



S imply insert the ends and twist. They accept a minimum of two 18-gauge wires and a maximum of two 10-gauge wires. They come in the standard orange color. 100 per bag.

WIRE NUT				
Part #	Description			
WN-212	Wire nut			

This kit contains twenty of the most popular terminals and one pair of terminal pliers. The pliers can be used for crimping, cutting, or stripping. It comes in a heavy-duty carrying case.

TERMINAL KIT				
Part #	Description			
TK100	Terminal kit			

Contents of terr							
Item	Wire Size	Stud Size	Quantity	Item	Wire Size	Stud Size	Quantity
Ring terminal	22-16	#10	30	Quick splice	18-14	n/a	15
Ring terminal	16-14	#8	30	Butt connector	22-16	n/a	30
Ring terminal	16-14	#10	30	Butt connector	16-14	n/a	30
Ring terminal	16-14	#1/4	15	Butt connector	10-12	n/a	20
Ring terminal	10-12	#10	15	Push-on spade, female	18-14	#1/4	30
Ring terminal	10-12	#1/4	15	Push-on spade, male	18-14	#1/4	25
Ring terminal	10-12	# ⁵ / ₁₆	15	Bullet, female	16-14	std.	15
Ring terminal	10-12	#%	15	Bullet, male	16-14	std.	25
Spade terminal	16-14	#10	30	Insulated spade, female	16-14	#1/4	15
Spade terminal	10-12	#10	15	Insulated spade, male	16-14	#1/4	15

Our general purpose pliers are for cutting, crimping and stripping wire. Strips wire 10-22 gauge and crimps terminals 10-22 gauge.


TERMINAL PLIERS		
Part #	Description	
TP-1	Heavy duty, general purpose pliers	

Our testers make installation of connectors possible without having the trailer attached.

	CIRCUIT TESTERS		
Part #	Description		
5410-T	4-way tester		
CT-1	Circuit tester, 12 volt		
QCT12	Quickee circuit tester		

A convoluted loom holds wires in position and provides excellent protection against crushing and corrosion. The loom is split for easy insertion.

CONVOLUTED LOOM			
Part # per foot	Part # per 100' Roll	Part # per 500' Roll	Description
PCL-14	PCL-14-100	PCL-14-500	.250" ID black, split, flexible
PCL-38	PCL-38-100	PCL-38-500	.385" ID black, split, flexible
PCL-12	PCL-12-100	PCL-12-500	.50" ID black, split, flexible
PCL-34	PCL-34-100	PCL-34-500	.750" ID black, split, flexible





TK100













T his wire loom clamp is used to mount wire looms to the frame or to any flat panel surface. We offer nylon and rubber-coated metal loom clamps. 100 per package.



LOOM CLAMP - RUBBER-COATED METAL		
Part #	Description	
10845	Wire loom clamp, .385" ID	
10847	Wire loom clamp, .50" ID	

Our nylon cable ties are used for securing trailer wiring to the frame. 100 per package.

	NYLON CABLE TIES				
Part #	Length	Width	Bundle Diameter Range	Tensile Strength	
1182	5.6"	.13"	1/16" - 11/4"	30 lbs.	
1183	8.5"	.13"	1/16" - 2"	40 lbs.	
1189	14.1"	.187"	1/16" - 4"	50 lbs.	
10940	7"	.185"	1/16" - 13/4"	50 lbs.	

Note: 10940 is a mountable cable tie. Includes a mounting hole.

F rame clips are used to secure one or more wires to the frame or flat/panel surfaces. They are made of spring steel with a hard black enamel finish. 100 per package.

WIRE FRAME CLIP		
Part #	Description	
5310	.385" ID wire clip	
5311	.250" ID wire clip	

Wire grommets are for use where wiring passes through frame members and side panels. It protects the wire jacket from rough edges and eliminates "shorts." 100 per package.

	WIRE GROMM	ETS
Part #	ID	Mount Hole
WG18	.125"	.1875"
WG38	.385"	.50"
WG34	.750"	1"


 \mathbf{F} lame retardant and weather resistant, this electrical tape is $\frac{3}{4}$ " wide, comes in a 60' roll and is UL approved.

ELECTRICAL TAPE		
Part #	Description	
5170	Electrical tape, 60' roll	









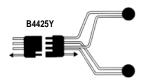






The complete wiring harness includes a vehicle plug and trailer harness, a 4 conductor harness to split at the trailer tongue and run down each side of the frame. It uses polarized flat connectors and color coded 18 gauge wires to meet SAE specifications.

TRAILER WIRING HARNESS		
Part #	Description	
B3415Y	15' wiring harness	
B3420Y	20' wiring harness	
B3425Y	25' wiring harness	
B3430Y	30' wiring harness	
B3435Y	35' wiring harness	
B3440Y	40' wiring harness	
B4425Y	25' wiring harness, with tow vehicle plug	
B4430Y	30' wiring harness, with tow vehicle plug	








Molded harnesses make the difficult job simple. Wires and terminals are encapsulated in the molded connector for a weather-tight, non corrosive assembly.

	MOLDED WIRE HARNESS				
Part #	Connector	Length	Gauge		
5061104	6-Way plug	4'	14		
5061106	6-Way plug	6'	14		
5061108	6-Way plug	8'	14		
5068004	6-Way socket	4'	14		
5068007	6-Way socket	7'	14		
5067001	7-Way plug	6'	(4)14 (1)12 (2)10		
5067003	7-Way plug	8'	(4)14 (1)12 (2)10		
5067004	7-Way socket	4'	(4)14 (1)12 (2)10		









Connect your trailer lights (tail lights, stop lights, turn signals and ground) with 4 pole trailer connectors

4 POLE TRAILER CONNECTOR			
Part #	Description	Style	
5410-RS	4 pole connector socket	Round	
5410-RSHD	4 pole connector socket, heavy duty	Round	
5410-S	4 pole connector socket, w/48" wire	Flat	
5410-RP	4 pole connector plug	Round	
5410-RPHD	4 pole connector plug, heavy duty	Round	
5410-P	4 pole connector plug, w/48" wire	Flat	
5410	4 pole connector plug and socket, w/12" wire	Flat	



Quality Trailer Products Century Wheel & Rim Polar Tank Services

Ligisanleurica

Connect your trailer lights and brakes with 6 pole trailer connectors. Includes a stainless steel cover spring to help prevent water and rust damage.




6 POLE TRAILER CONNECTOR			
Part #	Description	Style	
5405-S	6 pole connector socket, Pollak	Round	
5402-S	6 pole connector socket	Round	
5403-P	6 pole connector plug, Pollak	Round	
5401-P	6 pole connector plug	Round	

 U_{se} on semi-trailers, campers and RVs.



	000
5077003	5077001

5077003	5077001









7 POLE TRAILER CONNECTOR				
Part #	Description	Style		
5407-S	7 pole connector socket	RV, blade type		
5407-RS	7 pole connector socket	Round prong		
5077003	7 pole connector socket	RV, blade type, plastic		
5406-P	7 pole connector plug	RV, blade type		
5406-RP	7 pole connector plug	Round prong		
5077001	7 pole connector plug	RV, blade type, plastic		

CONNECTOR BRACKETS				
Part #	Description			
11-617	Zinc plated bracket for 6-way sockets			
12-701	Zinc plated bracket for 7-way RV socket			
5077071	Black bracket for 7-way RV sockets			

T railer connector adapters are for converting a 6 or 7-way round receptacle to a flat 4 or 6-way round plug. No other wiring or installation is necessary. The same vehicle can tow your horse or your boat trailer.

TRAILER CONNECTOR ADAPTER				
Part #	Description			
TCA-624	Converts 6-way round receptacle to flat 4-way plug			
TCA-724PN	Converts 7-way round pin receptacle to flat 4-way plug			
TCA-726	Converts 7-way blade-type receptacle to 6-way plug			
TCA-724	Converts 7-way blade-type receptacle to 4-way plug			

T his holder is designed to house your 6-way or 7-way trailer end connector. Black molded plastic holder mounts on the jackpost with provided cable-ties or the attached adhesive strip and can be mounted on any flat surface with provided screws.

	PLUG HOLDER
Part #	Description
PS2	6-way and 7-way plug holder

- Ligts and Fectrical

T wo, three or four parallel conductors bonded together in a ribbon configuration. Each conductor is independently color coded for easy use and identification.


	PARALLEL PRIMARY WIRE					
Part # 100' Roll	Part # 500' Roll	Part # 1,000' Roll	Part # 2,500' Roll	Gauge	Conductors	Colors
B5201-1	B5201-5	n/a	B5201-25	18 gauge	3	Yellow, brown, green
B5211-1	B5211-5	n/a	n/a	16 gauge	2	Red, black
B5202-1	B5202-5	n/a	B5202-25	16 gauge	3	Yellow, brown, green
B5203-1	B5203-5	B5203-10	n/a	16 gauge	4	Yellow, brown, green, white
n/a	5226-5	n/a	5226-25	14 gauge	2	Red, black

T his jacketed duplex brake wire is made with two plastic insulated primary wires laid parallel and covered with a high quality plastic jacket. It has an oblong configuration and provides a compact cable and protects the insulated conductors. The wires are color coded for easy identification.

	JACKETED DUPLEX BRAKE WIRE				
Part # 100' Roll	Part # 500' Roll	Gauge	Conductor Colors		
n/a	5222-5	16 gauge	Black, white		
5221-1	5221-5	14 gauge	Black, white		
n/a	5223-5	12 gauge	Black, white		

This trailer cable meets SAE and ATA specifications. The multi-conductor stranded copper wire is flexible even though each conductor is insulated in a heavy vinyl covering. The entire cable is vinyl jacketed for further protection against grease, oil, abrasion and weather. Sold by the foot.

	Trailer Lighting Cable				
Part # per foot	wires (sauge) Conductor Colors				
5206	4	14 gauge	Yellow/green/brown/red		
5204	4	16 gauge	Yellow/green/brown/red		
5220	6	14 gauge	Black/red/blue/green/yellow/brown		
5205	6	16 gauge	Black/red/blue/green/yellow/brown		
97771	7	(1) 10 ga, (6) 12 ga	10 ga-white, 12 ga-yellow/red/green/brown/blue/brown		

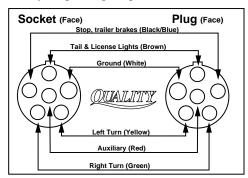




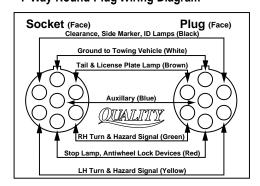


Wiring Tips

6-Way Plug Wiring Diagram



7-Way Round Plug Wiring Diagram



Lightsand Plattica

This general purpose wire is widely used in the trailer and automotive industry. It is coated with plastic insulation and is resistant to chemicals. It is available in several colors, gauges and roll sizes.

Primary Wire							
Part # 100' Roll	Part # 500' Roll	Gauge	Color	Part # 100' Roll	Part # 500' Roll	Gauge	Color
5208-1BK	n/a	10 gauge	Black	5210-1BK	5210-5BK	16 gauge	Black
5208-1B	n/a	10 gauge	Blue	5210-1R	5210-5R	16 gauge	Red
5208-1R	n/a	10 gauge	Red	5210-1W	5210-5W	16 gauge	White
5209-1BK	5209-5BK	12 gauge	Black	5210-1G	5210-5G	16 gauge	Green
5209-1B	5209-5B	12 gauge	Blue	5210-1BR	5210-5BR	16 gauge	Brown
5209-1R	5209-5R	12 gauge	Red	5210-1Y	5210-5Y	16 gauge	Yellow
5209-1W	5209-5W	12 gauge	White	5212-1BK	5212-5BK	18 gauge	Black
5211-1BK	5211-5BK	14 gauge	Black	5212-1B	5212-5B	18 gauge	Blue
5211-1R	5211-5R	14 gauge	Red	5212-1R	5212-5R	18 gauge	Red
5211-1W	5211-5W	14 gauge	White	5212-1W	5212-5W	18 gauge	White
5211-1G	5211-5G	14 gauge	Green	5212-1G	5212-5G	18 gauge	Green
5211-1BR	5211-5BR	14 gauge	Brown	5212-1BR	5212-5BR	18 gauge	Brown
5211-1Y	5211-5Y	14 gauge	Yellow	5212-1Y	5212-5Y	18 gauge	Yellow

 $P_{rovides\ a\ fast\ and\ simple\ way\ \underline{of\ connecting\ wires\ from\ the\ connector\ to\ the\ trailer\ wiring.}$

JUNCTION BOX			
Part #	Description		
5010160	6-way with 4 .46875" open and 4 closed grommets		
5010170	7-way with 4 .625" open and 4 closed grommets		

Litemate connectors join the vehicles factory wiring with a trailer connector. Ensures a weather tight connection.

	LITEMATE TRAILER CONNCECTORS AND ACCESSORIES				
Part #	Description				
47105	4-wire flat harness				
47115	4-wire flat extension harness				
47155	6-way connector harness, 4', plastic				
47165	6-way connector harness, metal				
47205	7-way RV blade connector harness, round				
46105	Universal kit, common bulb turn signals				
46155	Universal kit with connector, independent bulb turn signals				
50918	Tow doctor, vehicle wiring test unit				
50928	Tow doctor, trailer wiring test unit				















Part # Make/Model Year 40125 Ford pickup F-150, F-250 Heavy Duty and F-350 Heavy Duty '97-'98 40135 Ford pickup F-150, F-250 Light Duty '97-'99 40135 Ford Expedition '97-'99 40145 Ford pickup F-150, F-250 Light Duty '97-'99 40155 Ford pickup F-250 Heavy Duty, F-350 '99 40215 Ford Ranger Mazda pickup '93-'99 40315 Ford Explorer/Mountaineer without tow package '95-'99 40435 Ford Bronco '92-'96 40605 Ford Windstar van '95-'98 40655 Ford Windstar van '95-'99 40655 Ford Windstar Van '95-'99 40915 Ford Explorer/Mountaineer with tow package '96-'99 41115 Chevy/GMC pickup '85-'97 Chevy/GMC Dickup '85-'97 Chevy/GMC Dickup (full size) '85-'97 41125 Chevy/GMC pickup (full and dual wheel) '98-'98 41126 Chevy/GMC Silverado/Sierra '99 41127 Chevy/GMC Silverado/Sierra <td< th=""><th colspan="8">LITEMATE TRUCK WIRING KITS</th></td<>	LITEMATE TRUCK WIRING KITS							
40135 Ford pickup F-150, F-250 Light Duty '97 '99 '40135 Ford Expedition '97-'99 '40135 Ford Expedition '97-'99 '40145 Ford pickup F-150, F-250 Light Duty '97-'99 '40155 Ford pickup F-250 Heavy Duty, F-350 '99 '93-'99 '40215 Ford Ranger '93-'99 '40215 Ford Baybrer/Mountaineer without tow package '96-'99 '40435 Ford Bronco '92-'96 '40605 Ford Windstar van '95-'98 '40605 Ford Windstar van '95-'98 '40655 Ford Van (full size) '95-'99 '40915 Ford Explorer/Mountaineer with tow package '96-'99 '40915 Ford Explorer/Mountaineer with tow package '96-'99 '40916 Chevy/GMC pickup '85-'87 Chevy/GMC S-10/S-15 pickup '85-'87 Chevy/GMC S-10/S-15 pickup '85-'91 '41125 Chevy/GMC Blazer/Jimmy/Suburban '85-'91 '41145 Chevy/GMC S-10/S-15 pickup '98-'99 '41145 Chevy/GMC Silverado/Sierra '99 '41225 Chevy/GMC Silverado/Sierra '99 '41226 Chevy/GMC Silverado/Sierra '99 '41226 Chevy/GMC Blazer/Jimmy (downsize) '95-'97 '41305 Chevy/GMC Blazer/Jimmy (downsize) '95-'97 '41305 Chevy/GMC Van (full size) '87-'94 Dodge pakota '88-'93 '42105 Dodge pakota '88-'93 '42115 Dodge pickup (full size) '95-'99 '95-'99 '42205 Dodge Dakota '95-'99 '42205 Dodge Minivans '91-'95 '42215 Dodge Minivans '91-'95 '42215 Dodge Minivans '96-'99 '42215 Dodge Minivans '96-'99 '42215 Dodge Minivans '91-'96 '42255 Jeep Cherokee '97-'98 '4255 Jeep Cherokee '97-'98 '42555 Jeep Cherokee	Part #	Make/Model	Year					
40135 Ford Expedition 97-'99	40125	Ford pickup F-150, F-250 Heavy Duty and F-350 Heavy Duty	'87–'98					
40145 Ford pickup F-150, F-250 Light Duty 97-99 99-99 40155 Ford pickup F-250 Heavy Duty, F-350 99 94-99 40215 Ford Ranger 93-99 94-99 40315 Ford Explorer/Mountaineer without tow package 95-99 40435 Ford Bronco 92-96 40605 Ford Windstar van 95-98 40665 Ford Van (full size) 95-99 40915 Ford Explorer/Mountaineer with tow package 96-99 40915 Ford Explorer/Mountaineer with tow package 96-99 41115 Chevy/GMC pickup 85-87 62-97 63-97	40135	Ford pickup F-150, F-250 Light Duty	'97					
40155 Ford pickup F-250 Heavy Duty, F-350 '99 40215 Ford Ranger Mazda pickup '93–'99 40315 Ford Explorer/Mountaineer without tow package '95–'99 40435 Ford Bronco '92–'96 40605 Ford Windstar van '95–'98 40655 Ford Van (full size) '95–'99 40915 Ford Explorer/Mountaineer with tow package '96-'99 40915 Ford Explorer/Mountaineer with tow package '96-'99 40915 Ford Explorer/Mountaineer with tow package '96-'99 40916 Chevy/GMC pickup (full size) '85-'97 41116 Chevy/GMC Splockup (full size) '85-'97 41117 Chevy/GMC Splockup (full size) '88-'98 41125 Chevy/GMC pickup (full and dual wheel) '88-'98 41125 Chevy/GMC Splockup (full whorthy (full size) '92-'99 41135 Chevy/GMC Splockup (full size) '98-'99 41145 Chevy/GMC Splockup (full size) '95-'97 41125 Chevy/GMC Splockup (full size) '95-'99 41225 Chevy/GMC Am Express/	40135	Ford Expedition	'97–'99					
Ford Ranger 193-199 194-199	40145	Ford pickup F-150, F-250 Light Duty	'97–'99					
40215 Mazda pickup '94-'99 40315 Ford Explorer/Mountaineer without tow package '95-'99 40435 Ford Bronco '92-'96 40605 Ford Windstar van '95-'98 40655 Ford Van (full size) '95-'99 40915 Ford Explorer/Mountaineer with tow package '96-'99 41115 Chevy/GMC S-10/S-15 pickup '85-'87 Chevy/GMC S-10/S-15 pickup '85-'91 41125 Chevy/GMC pickup (full and dual wheel) '88-'98 Chevy/GMC pickup (full and dual wheel) '98-'99 41135 Chevy/GMC Silverado/Sierra '99-'99 41145 Chevy/GMC Silverado/Sierra '99-'99 41145 Chevy/GMC Silverado/Sierra '99-'99 41225 Chevy/GMC Van (full size) '87-'96 41305 Chevy/GMC Van (full size) '87-'96 41325 Chevy/GMC Minivan Venture/Silhouette/Transport '97-'99 42105 Dodge pickup (full size) '88-'94 Dodge Dakota '88-'93 42115 Dodge Ram Charger '88-'93 </td <td>40155</td> <td>Ford pickup F-250 Heavy Duty, F-350</td> <td>'99</td>	40155	Ford pickup F-250 Heavy Duty, F-350	'99					
40435 Ford Bronco '92-'96 40605 Ford Windstar van '95-'98 40655 Ford Van (full size) '95-'99 40915 Ford Explorer/Mountaineer with tow package '96-'99 41115 Chevy/GMC pickup '85-'87 Chevy/GMC S-10/S-15 pickup '85-'97 Chevy/GMC K(full size) Blazer/Jimmy/Suburban '85-'91 41125 Chevy/GMC pickup (full and dual wheel) '88-'98 Chevy/GMC Blazer/Jumy/GMC Blazer/Jumy/Lon/Tahoe (full size) '92-'99 41135 Chevy/GMC S-10/S-15 pickup '98-'99 41145 Chevy/GMC Silverado/Sierra '99-'99 41225 Chevy/GMC Blazer/Jimmy (downsize) '95-'97 41305 Chevy/GMC Van (full size) '87-'96 41325 Chevy/GMC Van Express/Savana '96-'99 41365 Chevy/GMC Van Express/Savana '96-'99 42105 Dodge pickup (full size) '87-'94 42105 Dodge pickup (full size) '95-'99 42115 Dodge pickup (full size) '95-'99 42205 Dodge Minivans	40215		** **					
40605 Ford Windstar van '95-'98 40655 Ford Van (full size) '95-'99 40915 Ford Explorer/Mountaineer with tow package '96-'99 41115 Chevy/GMC pickup Chevy/GMC S-10/S-15 pickup Chevy/GMC [full size) Blazer/Jimmy/Suburban '85-'97 41125 Chevy/GMC pickup (full and dual wheel) Chevy/GMC Blazer/Suburban/Yukon/Tahoe (full size) '92-'99 41135 Chevy/GMC S-10/S-15 pickup '98-'99 41145 Chevy/GMC Silverado/Sierra '99 41225 Chevy/GMC Blazer/Jimmy (downsize) '95-'97 41305 Chevy/GMC Van (full size) '87-'96 41325 Chevy/GMC Van Express/Savana '96-'99 41365 Chevy/GMC Minivan Venture/Silhouette/Transport '97-'99 42105 Dodge pickup (full size) '87-'94 42105 Dodge pickup (full size) '95-'99 42215 Dodge Dakota '88-'93 42205 Dodge Dikatu '95-'99 42215 Dodge Minivans '91-'95 42215 Dodge Minivans '96-'99 42215 Dodge Durango	40315	Ford Explorer/Mountaineer without tow package	'95–'99					
40655 Ford Van (full size) '95-'99 40915 Ford Explorer/Mountaineer with tow package '96-'99 41115 Chevy/GMC pickup Chevy/GMC S-10/S-15 pickup Chevy/GMC (full size) Blazer/Jimmy/Suburban '85-'97 (85-'97 (85-'97) 41125 Chevy/GMC pickup (full and dual wheel) Chevy/GMC Blazer/Suburban/Yukon/Tahoe (full size) '98-'99 41135 Chevy/GMC S-10/S-15 pickup '98-'99 41145 Chevy/GMC Silverado/Sierra '99 41225 Chevy/GMC Silverado/Sierra '99 41225 Chevy/GMC Blazer/Jimmy (downsize) '95-'97 41305 Chevy/GMC Van (full size) '87-'96 41325 Chevy/GMC Van Express/Savana '96-'99 41365 Chevy/GMC Minivan Venture/Silhouette/Transport '97-'99 42105 Dodge pickup (full size) Dodge Dakota Dodge Ram Charger '88-'93 42115 Dodge pickup (full size) Dodge Minivans '95-'99 42205 Dodge Minivans '91-'95 42215 Dodge Minivans '96-'99 42215 Dodge Durango '98-'99 42305 Dodge Ram Vans '93-'98	40435	Ford Bronco	'92–'96					
Ford Explorer/Mountaineer with tow package	40605	Ford Windstar van	'95–'98					
Chevy/GMC pickup	40655	Ford Van (full size)	'95–'99					
41115 Chevy/GMC S-10/S-15 pickup Chevy/GMC (full size) Blazer/Jimmy/Suburban '85-'97 '85-'91 41125 Chevy/GMC pickup (full and dual wheel) Chevy/GMC Blazer/Suburban/Yukon/Tahoe (full size) '92-'99 41135 Chevy/GMC S-10/S-15 pickup '98-'99 41145 Chevy/GMC Silverado/Sierra '99 41225 Chevy/GMC Blazer/Jimmy (downsize) '95-'97 41305 Chevy/GMC Van (full size) '87-'96 41325 Chevy/GMC Van Express/Savana '96-'99 41365 Chevy/GMC Minivan Venture/Silhouette/Transport '97-'99 42105 Dodge pickup (full size) Dodge Dakota '87-'94 '88-'94 Dodge Pickup (full size) Dodge Ram Charger '88-'93 '89-'99 42115 Dodge pickup (full size) Dodge Minivans '95-'99 '95-'99 42205 Dodge Minivans '91-'95 42215 Dodge Minivans '96-'99 42215 Dodge Durango '98-'99 42305 Dodge Ram Vans '93-'98 42455 Jeep Cherokee '91-'96 42465 Jeep Cherokee with tow package '95-'98	40915	Ford Explorer/Mountaineer with tow package	'96–'99					
41125 Chevy/GMC Blazer/Suburban/Yukon/Tahoe (full size) '92-'99 41135 Chevy/GMC S-10/S-15 pickup '98-'99 41145 Chevy/GMC Silverado/Sierra '99 41225 Chevy/GMC Blazer/Jimmy (downsize) '95-'97 41305 Chevy/GMC Van (full size) '87-'96 41325 Chevy/GMC Van Express/Savana '96-'99 41365 Chevy/GMC Minivan Venture/Silhouette/Transport '97-'99 42105 Dodge pickup (full size) '87-'94 Dodge Dakota '88-'93 42115 Dodge pickup (full size) '95-'99 42205 Dodge Minivans '95-'99 42215 Dodge Minivans '91-'95 42215 Dodge Durango '98-'99 42205 Dodge Ram Vans '93-'98 42305 Dodge Ram Vans '93-'98 42455 Jeep Cherokee '91-'96 42465 Jeep Grand Cherokee with tow package '95-'98	41115	Chevy/GMC S-10/S-15 pickup	'85–'97					
41145 Chevy/GMC Silverado/Sierra '99 41225 Chevy/GMC Blazer/Jimmy (downsize) '95-'97 41305 Chevy/GMC Van (full size) '87-'96 41325 Chevy/GMC Van Express/Savana '96-'99 41365 Chevy/GMC Minivan Venture/Silhouette/Transport '97-'99 42105 Dodge pickup (full size) '87-'94 Dodge Dakota '88-'93 42115 Dodge pickup (full size) '95-'99 Dodge Dakota '95-'99 42205 Dodge Minivans '91-'95 42215 Dodge Minivans '96-'99 42215 Dodge Durango '98-'99 42305 Dodge Ram Vans '93-'98 42455 Jeep Cherokee '91-'96 42465 Jeep Cherokee with tow package '95-'98	41125							
41225 Chevy/GMC Blazer/Jimmy (downsize) '95–'97 41305 Chevy/GMC Van (full size) '87–'96 41325 Chevy/GMC Van Express/Savana '96–'99 41365 Chevy/GMC Minivan Venture/Silhouette/Transport '97–'99 42105 Dodge pickup (full size) '87–'94 Dodge Dakota '88–'93 42115 Dodge pickup (full size) '95–'99 Dodge Dakota '95–'99 42205 Dodge Minivans '91–'95 42215 Dodge Minivans '96–'99 42215 Dodge Durango '98–'99 42305 Dodge Ram Vans '93–'98 42455 Jeep Cherokee '91–'96 42465 Jeep Cherokee with tow package '95–'98	41135	Chevy/GMC S-10/S-15 pickup	'98–'99					
41305 Chevy/GMC Van (full size) '87-'96 41325 Chevy/GMC Van Express/Savana '96-'99 41365 Chevy/GMC Minivan Venture/Silhouette/Transport '97-'99 42105 Dodge pickup (full size) '87-'94 Dodge Dakota '88-'94 Dodge Pickup (full size) '95-'99 Dodge Dakota '95-'99 42205 Dodge Minivans '91-'95 42215 Dodge Minivans '96-'99 42215 Dodge Durango '98-'99 42305 Dodge Ram Vans '93-'98 42455 Jeep Cherokee '91-'96 42465 Jeep Cherokee with tow package '97-'98 42525 Jeep Grand Cherokee with tow package '95-'98	41145	Chevy/GMC Silverado/Sierra	'99					
41325 Chevy/GMC Van Express/Savana '96-'99 41365 Chevy/GMC Minivan Venture/Silhouette/Transport '97-'99 42105 Dodge pickup (full size) '87-'94 Dodge Dakota '88-'94 Dodge Ram Charger '88-'93 42115 Dodge pickup (full size) '95-'99 Dodge Dakota '95-'99 42205 Dodge Minivans '91-'95 42215 Dodge Minivans '96-'99 42215 Dodge Durango '98-'99 42305 Dodge Ram Vans '93-'98 42455 Jeep Cherokee '91-'96 42465 Jeep Cherokee with tow package '97-'98 42525 Jeep Grand Cherokee with tow package '95-'98	41225	Chevy/GMC Blazer/Jimmy (downsize)	'95–'97					
41365 Chevy/GMC Minivan Venture/Silhouette/Transport '97-'99 42105 Dodge pickup (full size) '88-'94 Dodge Dakota '88-'93 42115 Dodge pickup (full size) '95-'99 Dodge Dakota '95-'99 42205 Dodge Minivans '91-'95 42215 Dodge Minivans '96-'99 42215 Dodge Durango '98-'99 42305 Dodge Ram Vans '93-'98 42455 Jeep Cherokee '91-'96 42465 Jeep Cherokee with tow package '97-'98 42525 Jeep Grand Cherokee with tow package '95-'98	41305	Chevy/GMC Van (full size)	'87–'96					
Dodge pickup (full size) '87–'94	41325	Chevy/GMC Van Express/Savana	'96–'99					
42105 Dodge Dakota Dodge Ram Charger '88–'94 (88–'93) 42115 Dodge pickup (full size) Dodge Dakota '95-'99 (95-'99) 42205 Dodge Minivans '91-'95 42215 Dodge Minivans '96-'99 42215 Dodge Durango '98-'99 42305 Dodge Ram Vans '93-'98 42455 Jeep Cherokee '91-'96 42465 Jeep Cherokee with tow package '97-'98 42525 Jeep Grand Cherokee with tow package '95-'98	41365	Chevy/GMC Minivan Venture/Silhouette/Transport	'97–'99					
42115 Dodge Dakota '95-'99 42205 Dodge Minivans '91-'95 42215 Dodge Minivans '96-'99 42215 Dodge Durango '98-'99 42305 Dodge Ram Vans '93-'98 42455 Jeep Cherokee '91-'96 42465 Jeep Cherokee '97-'98 42525 Jeep Grand Cherokee with tow package '95-'98	42105	Dodge Dakota	'88–'94					
42215 Dodge Minivans '96-'99 42215 Dodge Durango '98-'99 42305 Dodge Ram Vans '93-'98 42455 Jeep Cherokee '91-'96 42465 Jeep Cherokee '97-'98 42525 Jeep Grand Cherokee with tow package '95-'98	42115							
42215 Dodge Durango '98-'99 42305 Dodge Ram Vans '93-'98 42455 Jeep Cherokee '91-'96 42465 Jeep Cherokee '97-'98 42525 Jeep Grand Cherokee with tow package '95-'98	42205	Dodge Minivans	'91 – '95					
42305 Dodge Ram Vans '93-'98 42455 Jeep Cherokee '91-'96 42465 Jeep Cherokee '97-'98 42525 Jeep Grand Cherokee with tow package '95-'98	42215	Dodge Minivans	'96–'99					
42455 Jeep Cherokee '91-'96 42465 Jeep Cherokee '97-'98 42525 Jeep Grand Cherokee with tow package '95-'98	42215	Dodge Durango	'98–'99					
42465 Jeep Cherokee '97-'98 42525 Jeep Grand Cherokee with tow package '95-'98	42305	Dodge Ram Vans	'93–'98					
42525 Jeep Grand Cherokee with tow package '95–'98	42455	Jeep Cherokee	'91–'96					
·	42465	Jeep Cherokee	'97–'98					
42535 Jeep Grand Cherokee '99	42525	Jeep Grand Cherokee with tow package	'95–'98					
	42535	Jeep Grand Cherokee	'99					







42205



42525



"Flex-T" connectors are designed with OEM type connectors with a flexible center for installation in tight quarters. These gooseneck connectors come with a 4' lead wire and 4-way flat connector.

TAP FLEX-T CONNECTORS						
Part #	Description					
TAP375	'88-'98 Chevy/GMC					
TAP376	'98-'99 Dodge					
TAP408	'99 Ford					







LIGHTIN		

DESCRIPTION					MANDATORY REQUIREMENTS			
A	EQUIPMENT	SAE LENS CODING	Functional Purpose	QUANTITY	Color	Location	HEIGHT IN. (MM) FROM THE GROUND	
	Tail Lamps	(T)	Indicate vehicle's presence and width	minimum 2	Red	Rear - symmetrical as far as practicable	15-72 (380-1830)	
	Stop Lamps	(S)	Indicate braking presence and width	Minimum 2	Red	Rear - symmetrical as far as practicable	15-72 (380-1830)	
	Rear Turn Signal Lamps	(1)	Indicate direction of turn	Minimum 2	Red or Yellow	Rear - symmetrical as far as practicable	15-83 (380-2110)	
	Rear Reflex Reflectors	(A)	Indicate vehicle's presence and width	Minimum 2	Red	Rear - symmetrical as far as practicable facing rearward	15-60 (380-1530)	
	License Plate Lamp(s)	(L)	Illuminates license plate	Minimum 1	White	Rear - above or at the sides of license plate	No requirement	
	Rear Side Marker Lamps *photometrically certified at installation a	(P2 or PC*)	Indicate vehicle's presence and length	Minimum 2	Red	Each side at rear as far back as practicable under 80" (2.032m) wide	15 - 60 (380 - 1530) no max. for veh.	
	Rear Side Reflex Reflectors	(A)	Indicate vehicle's presence and length	Minimum 2	Red	Each side at rear as far back as practicable facing sideward	15 - 60 (380 - 1530)	
	Front Side Marker Lamps *photometrically certified at installation a	(P2 or PC*)	Indicate vehicle's presence and length	Minimum 2	Yellow	Each side at front as far back as practicable	15 (380) min.	
	Front Side Reflex Reflectors	(A)	Indicate vehicle's presence and length	Minimum 2	Yellow	Each side at front as far back as practicable facing sideward	15 - 60 (380 - 1530)	

ADDITIONAL EQUIPMENT FOR TRAILERS EXCEEDING THE FOLLOWING PARAMETERS

Length 30 ft. (9.1m) or longer

DESCRIPTION				1	MANDATORY REQUIREMENTS				
AREA	EQUIPMENT	SAE LENS CODING	Functional Purpose	QUANTITY	Color	Location	HEIGHT IN. (MM) FROM THE GROUND		
5	Intermediate Side Marker Lamps	(P2)	Indicate presence of a long vehicle	Minimum 2	Yellow	Each side near center facing sideward	15 (380) minimum		
	Intermediate Side Reflex Reflectors	(A)	Indicate presence of a long vehicle	Minimum 2	Yellow	Each side near center facing sideward	15 - 60 (380 - 1530)		


Width 80 in. (2.032m) or wider

DESCRIPTION			MANDATORY REQUIREMENTS				
AREA	EQUIPMENT	SAE LENS CODING	Functional Purpose	QUANTITY	Color	Location	Неіднт
6	Rear Clearance Lamps *photometrically certified at installation	(P2 or PC*)	Show vehicle's width MAY NOT be combined with tail lights	Minimum 2	Red	At widest point - symmetrical as far back as practicable facing rearward	As high as practicable may be lower if ID lamps are at the top
7	Rear Identification (ID) Lamps	(P2)	Indicate presence of a wide vehicle	Exactly 3	Red	Rear - horizontally spaced 6 in. (150mm) to 12 in. (300mm) apart centered - facing rearward	In Canada: at the top - may be lower if door header narrower than 25mm In USA: as high as practicable
8	Front Clearance Lamps *photometrically certified at installation	(P2 or PC*)	Show vehicle's width	Minimum 2	Yellow	At widest point - symmetrical as far forward as practicable facing forward	As high as practicable

Width 80 in. (2.032m) or wider <u>and</u> GVWR 10,000 lb. (4536 kg) or more

DESCRIPTION			(MANDATORY REQUIREMENTS				
AREA	CONSPICUITY TREATMENT	DOT Coding	OPTIONS	QUANTITY	Color	Location	Неіднт	
9	Rear Upper Body Markings	(DOT-C, -C2, -C3, -C4)	Reflex reflectors may not be required if they are replaced	Exactly 2 pairs	White	Rear upper corners facing forward	At the top	
10	Bumper Bar Marking	(DOT-C, -C2, -C3, -C4)	with conspicuity treatment.	Continuous	Red/White	Rear bumper bar's horizontal element full width - facing rearward	No requirement	
11	Rear Lower Body Marking	(DOT-C, -C2, -C3, -C4)	IN CANADA: Rear lower body and side conspicutty	Continuous	Red/White (see options)	Rear - not on bumper bar full width of the vehicle facing rearward	As horizontal as practiable and as close as practicable to the range of 15 to 60 in. (375 to 1525 mm) from the ground	
12	Side Marking	(DOT-C, -C2, -C3, -C4)	treatment may also be solid white, solid yellow, or white and yellow.	See location	Red/White) (see options)	Each side - facing sideward continuous, or evenly spaced over minimum of 50% of length, starts and ends at the extremes of the vehicle	As horizontal as practiable and as close as practicable to the range of 15 to 60 in. (375 to 1525 mm) from the ground	

- Light and Henrical -



ø